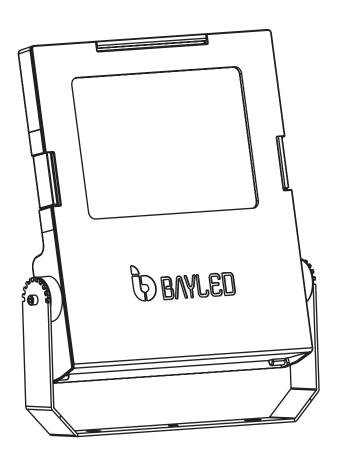
SIRUS M RGB SPECIFICATION SHEETS





























EXPLANATION

SIRUS M RGB Series is a powerful and outdoor rated floodlight with high lumen output and excellent color consistency. SIRUS M RGB are excellent solution for accent lighting, spot lighting, wall washing, facade lighting applications and widely used in illuminating historical places, monuments in parks and other areas.

SIRUS M RGB Series is produced in 28 pcs colored LED. SIRUS M RGB Series has a sturdy die cast aluminium body. It works at universal power input 90 ~ 264VAC to ensure connections over long distances. SIRUS M RGB Series provides easy setup and programming with standard DMX 512 and RDM protocols without special or complex communication protocols.

- · SIRUS M RGB provides compatible communication with other fixtures using standard DMX 512 and RDM protocols without requiring any other special communication protocol or production ID. They are remotely addressable in group via RDM protocol. This feature allows for easy pixel mapping and addressing after all installations have been completed.
- SIRUS M RGB floodlights enable flexible application using very long starter and jumper cables, since they operate in 90 ~ 264VAC 50/60HZ universal voltage range.
- SIRUS M RGB Series work through Madrix® or Enttec software and hardware in coordination. Pixel mapping can be made easily by selecting fixtures in Madrix® or Enttec library.
- IP66 class SIRUS M RGB, are designed to meet the challenging equirements of exterior applications with their robust and durable structure. It is resistant to shock, vibration and other harsh conditions through die cast aluminium body and 5mm tempered glass cover.
- Input and output is delivered through a cable and requires an extra junction box. This junction allows cable connection between distances. Jumper cables can be determined according to the desired length of cable.
- SIRUS M RGB Series is produced in grey color as standard, and is also available in different colors in RAL code upon request.

Output

RGB 80W

Light Source 60 High Power Colored LEDs

Lumen Maintenance 60.000 > hours L70 @ 50° C (full output)

Color Range 16.7 Million additive RGB colors

Ra(CRI) RGB Full on ≥70 CRI Beam Angle 30°-60°-90°-ASYM

 Luminous Flux
 3919 lm

 Efficacy (lm/W)
 49 lm/W

RGB 115W

60 High Power Colored LEDs

60.000 > hours L70 @ 50° C (full output)

16.7 Million additive RGB colors

RGB Full on ≥70 CRI

30°-60°-90°-ASYM

5630 lm 49 lm/W **RGB 160W**

60 High Power Colored LEDs

60.000 > hours L70 @ 50° C (full output)

16.7 Million additive RGB colors

RGB Full on ≥70 CRI 30°-60°-90°-ASYM

6569 lm 41 lm/W

* Photometric performance is measured in compliance with IESNA LM 79-08

Control & Programming

Color Resolution: 3 x 8-bit (Gamma correction)

Addressing: RDM (Group of Remote Addressable Systems)

PWM Frequency: 1000Hz flicker free dimming **DMX / DALI Compliance:** USITT DMX512-1990

RDM Compliance: ANSI/ESTA E1.20-2010

Electrical

Operating Voltage: 90 ~ 264VAC 50/60Hz Universal AC input

Power Consumption: 80W 115W 160W

Connections: Wire and Connector

Physical

Housing: Die cast

Front Material: 5mm tempered glass
Installation Brackets: Stainless steel

Gasket: Silicon

Color: Grey (standard) or Custom Any RAL (optional)

Measurements:

Dimensions: 540 x 391 x 56 mm

(height x width x depth)

Net weight: 10 kg

Environmental

Storage Temperature: $-40^{\circ}\text{C} / +80^{\circ}\text{C}$ Ambient Temperature: $-20^{\circ}\text{C} / +50^{\circ}\text{C}$ Operating Temperature: $-20^{\circ}\text{C} / +65^{\circ}\text{C}$

Thermal Protection: Automatic over temperature protection (+70°C)

Cooling: Cooling by free air convection

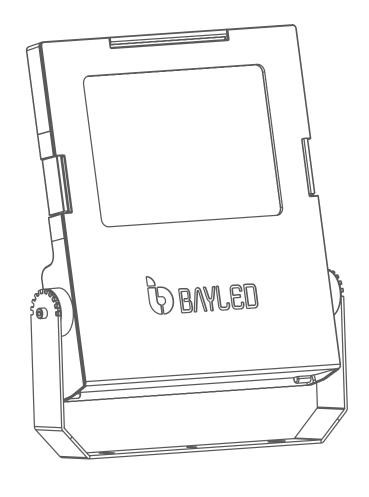
Ingress Protection Rating: IP66
Impact Resistance Rating: IK09

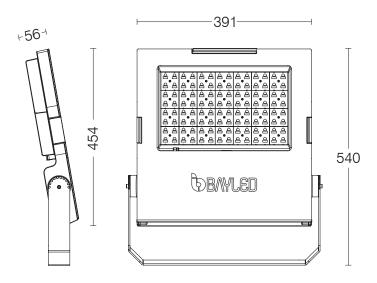
Certificate: EN 60598, CE

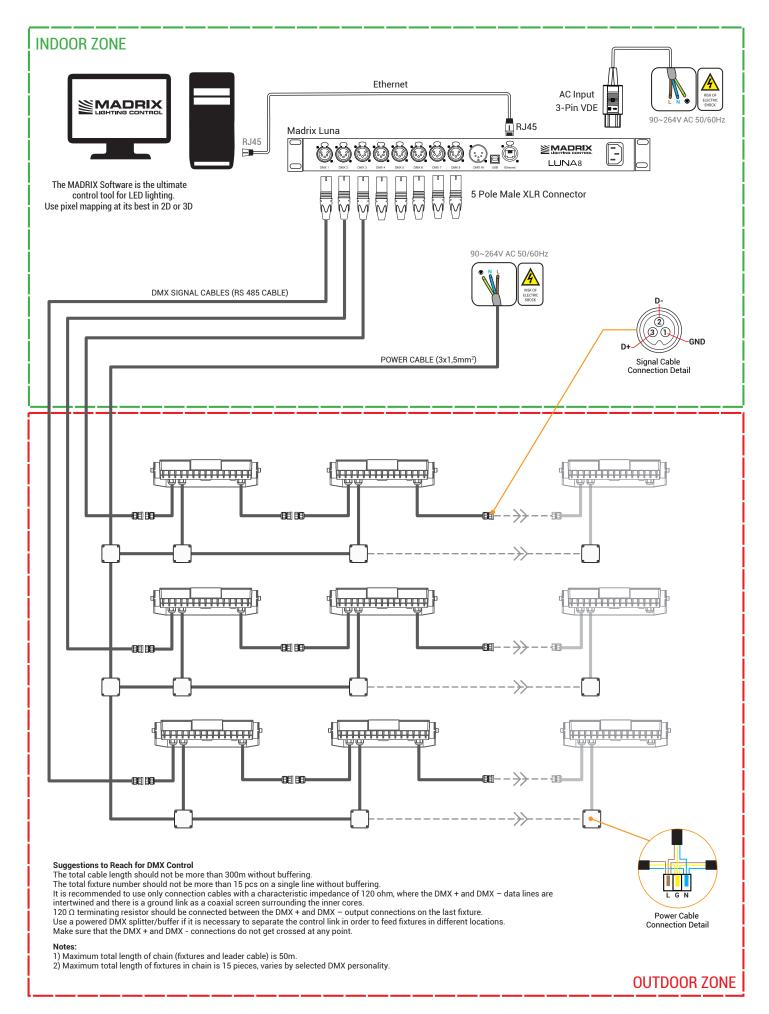
Warranty: 5-year Limited Warranty

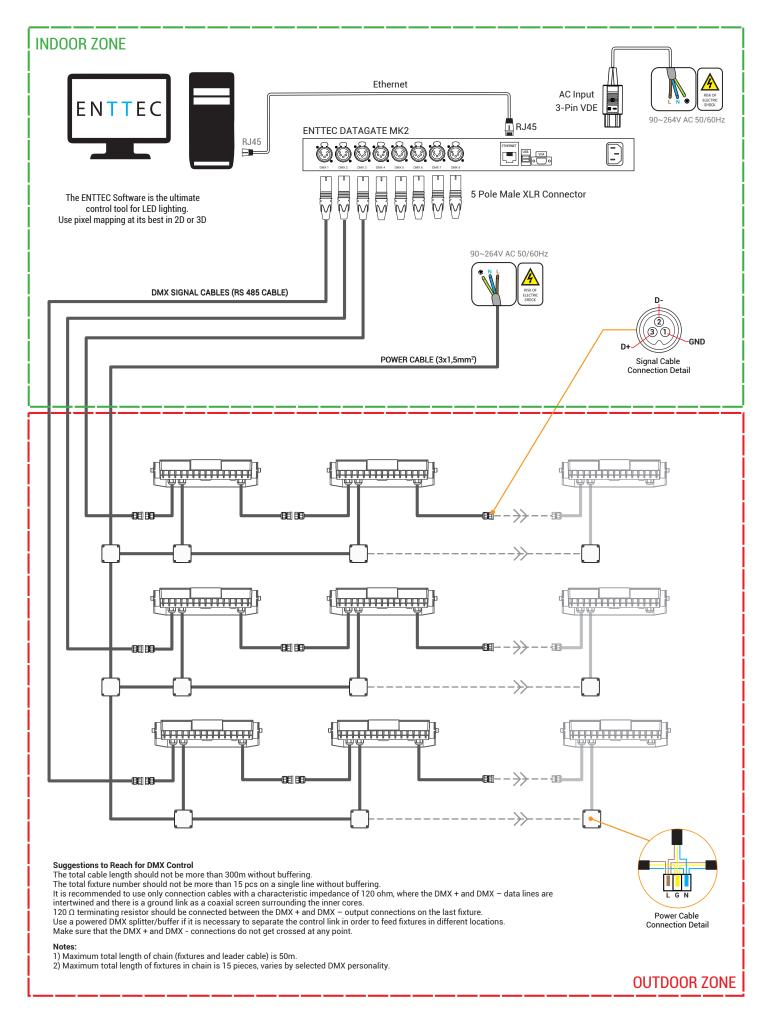
- www.bayled.eu -

- 2









RDM EXPLANATION

SIRUS RGB SERIES

complies with the RDM Monitoring Command System. In order to use RDM Monitoring System, a compatible controller is required depending on the installation.

Through DMX data connection, it is possible to control the fixture's settings, send commands and receive or monitor the fixture's data.

DEVICE MANAGEMENT

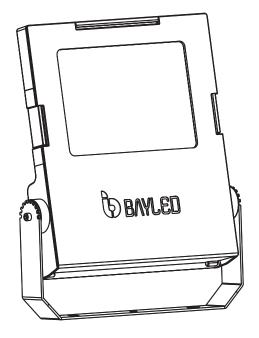
	GET	SET	
Device Info	√	√	
DMX Start Address	√	√	
Identify Device	√	√	
Device Model Description	√		
Device Label	√	√	
Software Version Label	√		
DMX Personality	√	√	
DMX Personality Description	√		
Device Power Cycles	√		
Status ID Description	√		
Supported Parameters	√		
Parameter Description	√		

- * The command names and command functions used on different RDM controllers may vary.
- * Incompatible RDM controllers may cause drawbacks such as partial operation, no-operation, or incorrect fixture information.
- * You can check the recommended RDM controllers on the www.bayled.eu website.

SPECIFICATION SHEETS

RGB POWER LED (Beam angle options: 30°-60°-90°-ASYM)

45-07-80-60-XX-RGB 45-07-115-60-XX-RGB 45-07-160-60-XX-RGB



Date	
Company	
Project	





BAYTAŞ AYDINLATMA LTD.ŞTİ.

Sincan Sanayi Sitesi Ahi Evran Mahallesi 255. Cadde No:84 06935 Sincan Ankara / TÜRKİYE

Tel: +90 (312) 395 76 35 - 45 Faks: +90 (312) 395 73 65

www.bayled.eu

